

Installation guideline for Luna Hidden Nailing products



LUNA HIDDEN NAILING

Guideline for Luna Hidden Nailing installation

Luna Pure 20x142 HN

dimensions (mm)	20x142
class	LunaThermo-D
species	Nordic spruce
length (m)	3,6 - 5,1
m/m²	8,26
joist spacing (mm)	600

Luna Trim 20x142 HN

dimensions (mm)	20x142
class	LunaThermo-D
species	Nordic spruce
length (m)	3,6 - 5,1
m/m²	8,10
joist spacing (mm)	600

Luna Bevel 26x142 HN

dimensions (mm)	26x142
class	LunaThermo-D
species	Nordic spruce
length (m)	3,6 - 5,4
m/m²	8,26
joist spacing (mm)	600

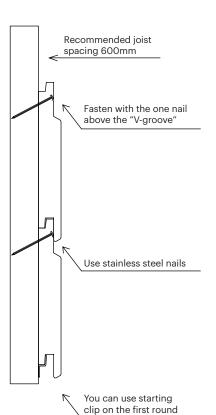


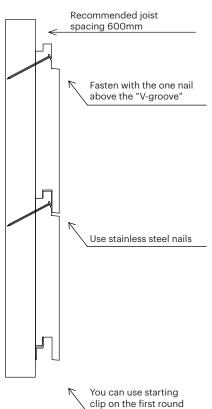


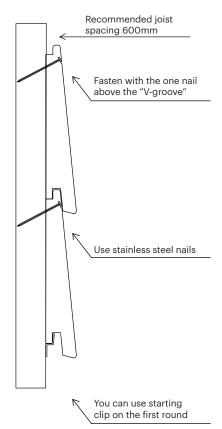
Luna Pure 20x142 HN installation

Luna Trim 20x142 HN installation

Luna Bevel 26x142 HN installation

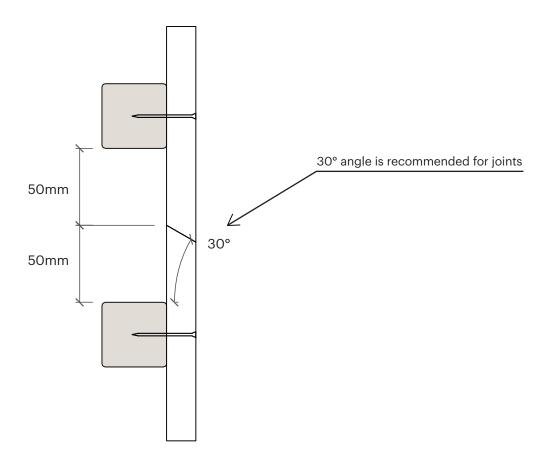








General board joint guideline



Fasten nails/screws to the correct depth



This brochure is provided for informational purposes only and no liability or responsibility of any kind is accepted by Lunawood or its representatives, although Lunawood has taken reasonable efforts to verify the accuracy of any advice, recommendation, or information. Lunawood reserves the right to alter its products, product information and product range without prior notice.

